OL2 Series 2x2 Recessed Indirect Troffer

RECESSED LIGHTING

300-480V 100-277V

LM79 LM80







PROJECT INFORMATION

Project Name

Catalog No. Date



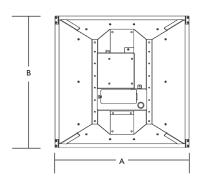
The ActiveLED® OL2 Series 2'x2' Recessed Indirect Troffer offers architectural design, superior color consistency and efficiency with optional dimming capabilities. Ideal for office, retail and warehouse settings, consuming 50-85% less energy than conventional lighting, installation options include new or retrofit lighting.

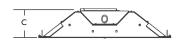



OL2 Series 2x2 Recessed Indirect Troffer

Applications include: Office, Retail and Warehouse Spaces.

DIMENSIONS







FEATURES

- ActiveREST™ Dimming Technology Fixture may be automatically dimmed when full light levels are not required. EXAMPLE Dimming to level 40 equates to less than 9% of actual watts being consumed.
- ThermalDRAW™ Cooling Technology Patented cooling technology ensures LED components will equal or exceed warranty.
- LightSpace[®] Lighting Controls Fixture is capable of being programmed and controlled either individually or as part of a lighting zone via remote sensors, switches or a building management system (BMS).
- Integrated Battery Backup Unit The integrated BBU option converts
 any Recessed Indirect Troffer into an Emergency LED Lighting Fixture,
 providing at least three hours of emergency battery lighting in case of
 a power outage. The included battery charger carefully manages the
 Lithium Iron Phosphate (LiFePO4) battery pack to ensure a battery
 life of at least 10 years.
- Surge Protection Fixture has built-in surge protection, or in the case where the driver is located remotely, the surge protector is sold with the remote driver.
- Warranty 10 Year Warranty on LED elements, fixture housing, and LED Driver. See page 2 for additional warranty information.

LIGHT OUTPUT 5,583 Im

WATTS 74 w

T9 Im/W

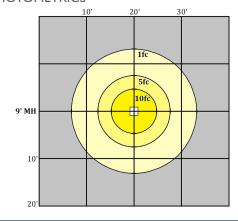
LIGHT COLOR (CCT)

5000 K

Active LED® Energy Efficient Lighting and Controls



PHOTOMETRICS



PERFORMANCE DATA

AMBIENT TEMPERATURES	0 HOURS	45,000 HOURS	90,000 HOURS	
77°F (25°C)	1.00	0.99	0.99	
104°F (40°C)	1.00	0.98	0.96	
131°F (55°C)	1.00	0.96	0.92	
140°F (60°C)	1.00	0.95	0.90	

Projected Lumen Maintenance (TM-21)

NOTE: Calculated using data collected according to LM-80 lumen maintenance on the LED package.

NOTE: Photometrics shown for OL2 Series, 72W only. Contact company for photometrics on other sizes.

GENERAL SPECIFICATIONS

	Input Voltage	Oltage Auto-sensing, 100-277 Volts AC, 50/60 Hz; Auto-sensing, 300-480 Volts AC, 50/60 Hz		IP63 rated, heat sink, thermally bonded LEDs., and patented thermal management mounting system		
	Input Power	24, 36, 48 and 72 LED Watts	CCT	2700K, 3000K, 3500K, 4000K, or 5000K		
		26, 38, 50 and 75 Input Watts	Housing	Fabricated aluminum .063 thickness for pan and		
	Power Factor > 0.91 (at ~100-277 Volts)		6	heat sinking parts, electroplated galvanized steel for the frame, stainless steel hardware		
THD	Total Harmonic Distortion (THD) <20%					
		(typical 9.9%)	Finish	Powder coated after fabrication		
	Driver	Integral driver with aluminum housing, integrated intelligent controls and integral heat sink	Dimensions	23.79" Wide \times 23.82" Long \times 4.16" (60.4 cm \times 60.5 cm \times 10.5 cm)		
	Operating Temperature	-58° F to 149° F (-50° C to 65° C)	Weight	11 pounds (8.8kg)		
	Lumen Lifetime	L90/90K Hrs @ 60° C (90,000 Hrs with 90% Luminous Flux)				

WARRANTY

Ten (10) Year Warranty - LEDs, Fixture, and Driver shall conform to its published specifications under normal usage and operating conditions including "no light loss" of more than 10% at the end of the period. LEDs will produce at least 90% of their initial light output with no color shift after 90,000 hours of operation.

LISTINGS AND TESTS

cUL listed driver, CE, suitable for interior locations. RoHS compliant. IP63 Rated optical assembly. LM-79 and LM-80 info available. Conforms to FCC Part 15.19 Subpart B Class A. Made in USA - ARRA Compliant.

Custom

ORDERING INFORMATION Example: OL2U-RI-B50R36WH

OL2			_				\vdash
Style	Voltage	Mount	Diffuser	ССТ	Watts	Color	Options
OL2 2'X2' Recessed Indirect Troffer	U 100-277 VAC, 50/60 Hz. 6 300-480 VAC, 50/60 Hz., Auto Sensing N None ¹ E 45/48 VDC Driver ²	RI Indirect Grid RIE Indirect Grid w/ Emergency RIF Indirect Flanged Mount RIFE Indirect Flanged w/ Emergency	A Polychromatic Diffuser B Translucent Diffuser H Damp/Splash Proof Diffuser	50 5,000K 40 4,000K 35 3,500K 30 3,000K 27 2,700K	R24 24W LED, 26W Max (1896 Lumens) R36 36W LED, 38W Max (2844 Lumens) R48 48W LED, 50W Max (3792 Lumens) R72 72W LED, 75W Max (5688 Lumens) Lumens at 5,000K	WH White BK Black BR Brown BZ Bronze CG Charcoal SL Silver	B Battery Backup Enabled ³ P Pigtail, 6' AC Whip
	note battery backup unit or DC power source.					X	

